



ABOUT US: Zeta Resources Limited is a closed end investment company, listed on the Australian Stock Exchange, ACN/ARSN 162 902 481, and registered in Bermuda. **OBJECTIVE:** To maximise total returns for shareholders by identifying and investing in assets and companies where the underlying value is not reflected in the market price. **INVESTMENT APPROACH:** The Company is focused on making both direct and indirect investments in resources projects. The Company invests in a range of resources entities, including those focused on oil and gas, gold and base metals exploration and production.

# MAY 2017

ORDINARY SHARES	Ticker: ZER:ASX
Share Price at launch of Zeta Resources Limited	* A\$0.44
Share Price at Month End	A\$0.38
NTA at Month End	A\$0.370
Premium to NTA	3.8%
Historic Dividend Yield	0.0%
Shares in issue**	100,000,000
Shares on issue and options at \$0.001	186,461,440
*Shares first traded at A\$0.44 on 14 June 2013	

\*\*Including the issue of shares to UIL Limited as approved by shareholders at the Company's AGM held on 16 November 2015

CAPITAL STRUCTURE	
Gross Assets less Current Liabilities	A\$102.0m
Bank and other Debt	A\$33.2m
Shareholders' Funds	A\$68.8m

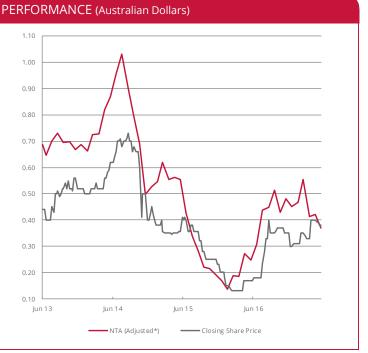
BOARD		
Peter Sullivan	Martin Botha	Xi Xi

# INVESTMENT MANAGER

Zeta Resources Limited is managed by ICM Limited. ICM currently has funds under management directly and indirectly of over US\$20.5bn. **www.icm.limited** 

TEAM	
Dugald Morrison	Duncan Saville
Alasdair Younie	

MANAGEMENT & ADMINISTRATIVE FEES		
Investment Adviser Fee	0.5%	
Administration Fee	0.12% (minimum A\$50k)	
Performance Fee	15% of the outperformance over benchmark subject to "high water" mark	



\*Historic NTA's adjusted for the Feb 2014 entitlement issue

#### PERFORMANCE (total return including dividends)

				<b>,</b>	
	1 month	3 months	1 year	3 years	Inception
Share Price	(5.0%)	8.6%	123.5%	(38.7%)	(13.6%)*
Net Tangible Assets**	(12.5%)	(33.2%)	49.0%	(57.5%)	(46.3%)

\* Performance since shares first traded at A\$0.44 on 14 June 2013

\*\* Historic NTAs adjusted for the Feb 2014 entitlement issue

KEY DATES	
Launch Date	12 June 2013
Year End	30 June
AGM Date	November







#### PERFORMANCE

Zeta's NTA per share decreased in May, falling 12.5% from A\$0.422 to A\$0.37. The decrease in NTA during the month was due predominantly to falls in the share prices of both Panoramic Resources and Resolute Mining.

### **COMMODITY & CURRENCY MARKETS**

Oil prices fell in May, with the price of Brent crude oil falling 2.7% from US\$51.73 at the end of April to US\$50.31 at the end of May. Nickel also fell, with the price of nickel down 7.1% from US\$4.30 at the end of April to US\$3.99 at the end of May.

During the month the US dollar gold price (London PM fix) was unchanged during May, ending the month where it started at \$1,266. The Australian dollar was basically unchanged in value against the US dollar, falling 0.1% from 0.7467 at the end of April to 0.7459 at the end of May.

## PORTFOLIO

The share price of NZOG was up 2.5 cents during May, closing the month at NZ\$0.64. Panoramic Resources' share price was down 7.5 cents at A\$0.205. Resolute Mining's share price fell 6 cents during May, and closed the month at A\$1.15.

During May, NZOG distributed a return of capital of effectively NZ0.314 per share. On 25 May, Zeta issued a bidder's statement with a cash offer to purchase all the shares in Bligh Resources (ASX:BGH).

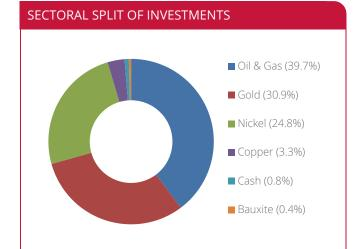
#### DEBT

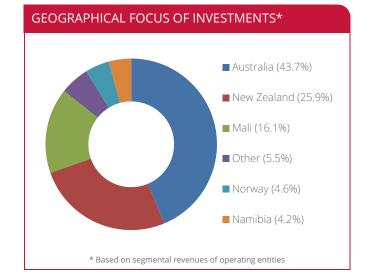
At month-end Zeta had A\$33.2m in net debt (April: A\$48.0m).

#### OTHER

Zeta's share price closed May at A\$0.38 a premium to NTA of 3.8%. At the end of April, the shares closed at a discount to NTA of 7.7%.

TOF	TOP FIVE HOLDINGS		
		% of gross assets	
1.	Resolute Mining	23.4%	
2.	Panoramic Resources	23.3%	
3.	New Zealand Oil & Gas	16.2%	
4.	Pan Pacific Petroleum	11.6%	
5.	Seacrest – unlisted	10.8%	
	Total Top Five	85.3%	





The information presented on this factsheet is solely for information purposes and is not intended to be, and should not be construed as, an offer or recommendation to buy and sell investments. If you are in any doubt as to the appropriate course of action, we would recommend that you consult your own independent financial adviser, stockbroker, solicitor, accountant or other professional adviser.

Past performance is no guide to the future. The value of investments and the income from them may go down as well as up and investors may not get back the full amount they originally invested. The information presented has been obtained from sources believed to be reliable but no representation or warranty is given or may be implied that they are accurate or